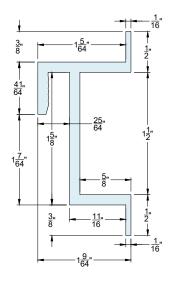
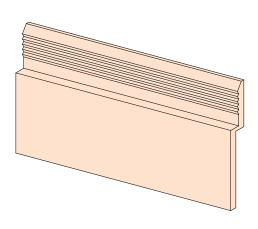


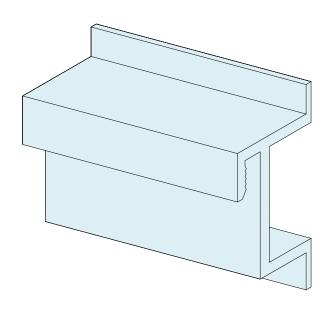
FEDDERLITE M MOUNTING RAIL SECTION VIEW



FEDDERLITE M CHANNEL SECTION VIEW



FEDDERLITE M MOUNTING RAIL ISOMETRIC VIEW



FEDDERLITE M CHANNEL ISOMETRIC VIEW

NOTES:

- STRUCTURAL ELEMENTS PER DESIGN ENGINEER.
- 2. FASTENER DESIGN PER APPROVED ENGINEERED SHOP DRAWINGS.

The architecture, engineering, and design of the project using the Dryvit products are the responsibility of the project's design professional. All products and systems must comply with local building codes and standards. This detail is for general information and guidance only and Dryvit specifically disclaims any liability for the use of this detail. The project design professional determines, in its sole discretion, whether this detail or a functionally equivalent detail is best suited for the project. This detail is subject to change without notice. Contact Dryvit to ensure you have the most recent version.

Fedderlite® M Panel System



Detail: Fedderlite M Channel and Mounting Rail

Drawn by: KAB Checked by: SM Scale: NTS Date: 3/20/2024

File Name:

FLM 1

